Exhibition Room 1

This room introduces the whole history of Suita, from primitive/ancient to contemporary periods with objects, models, and videos.

Supecial Exhibition Room

This room accommodates especial and feature exhibitions with different types of exhibition cases.



This room features life-size kiln sites of ancient times, including those for *Sue* wares, which was abundantly produced from quality clay of the Senri Hill during the prehistoric Tumulus Age (about 3rd-7th century AD) and the remains of large-scale, government-run kilns that produced roof tiles for the *Naniwa* and *Heian* imperial palaces during the subsequent historic times.





Lobby

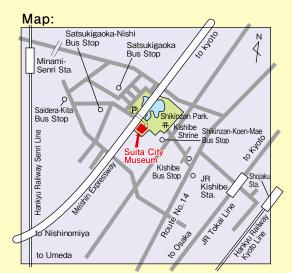
The exhibitions include a reconstruction of a bronze bell unearthed in Yamada that has been produced using an alloy of the same mixing ratio as the original, as well as a replica of a specially-appareled horse of ancient times that features a meticulous reproduction of a harness unearthed from the Ancient Tomb of Shin-Ashiya.



This room holds up to 120 people; it is equipped with audiovisual equipment including a large video projector.



Equipped with three monitors, this area offers our self-produced films that introduce some aspects of the history of Suita, as well as records concerning the protection of cultural properties and other materials.



Access:

- Buses from 'JR Suita Station Kita-Guchi (North Gate)' or 'Hankyu Suita Station' stop at either 'Shikinzan-Koen-Mae Bus Stop' or 'Satsukigaoka-Nishi (West) Bus Stop'. From there, it is about 4-7 minutes walk to the museum.
- From 'JR Kishibe Station', it is about 20 minites walk to the museum.

General Information

Openinng Hours: 9:30am-5:15pm

Closing Days: Mondays, The days after national holidays,

December 29-January 3

Admission Charges:

	Individual	Group(more than 20)
Adult	¥200	¥160
Students (Senior High School and College)	¥100	¥80
Children (Elementary and Junior High School)	¥50	¥40

An additional charge may be asked for special exhibitions.

SUITA CITY MUSEUM http://www.suita.ed.jp/hak/ 4-10-1, KISHIBEKITA, SUITA-SHI, OSAKA 564-0001 TEL 06-6338-5500 FAX 06-6338-9886

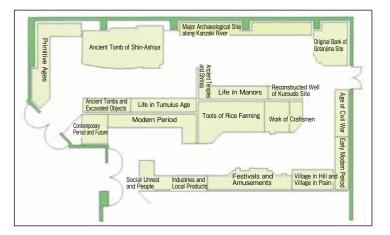
Made from Recycled Paper.

2,500 brochures has been printed at the cost of 20 yen per piece.

SUITA CITY MUSEUM



Exhibition Room 1





Replica of Bronze Bell from Yamada



Yayoi Earthenware from Tarumi Site



Harness from Ancient Tomb of Shin-Ashiya



Exhibition Room 1



Poster of Japan World Exposition '70

Miniature of Kasho Vessel



Materials for Donji Festival

Model of Workshop of Blacksmith




Reconstructed Well of Kuroudo Site



Planes Made by Hard-Wood Artisans

Exhibition Room 2



Production of Sue Wares Production of Roofing Tiles Production of Roofing Tiles in Middle Ages to Early Modern Period.

History of Senri Hill

Real Scale Model of Kiln Sites

Suita No.32

Nanao No.3

Kishibe H N o.1

Ages to Early Modern Period.

Model of Daruma Kiln

Early Modern Period.

Model of Daruma Kiln

Early Modern Period.